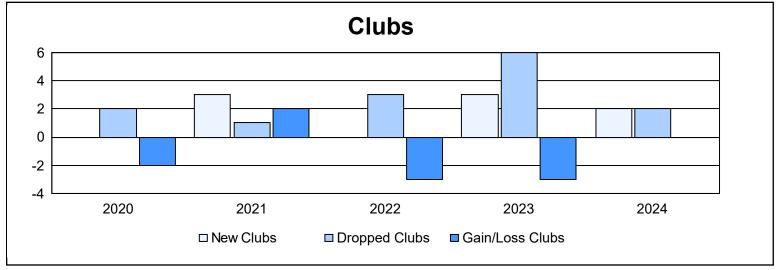
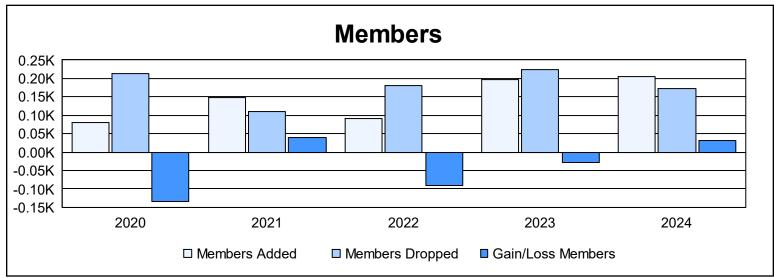
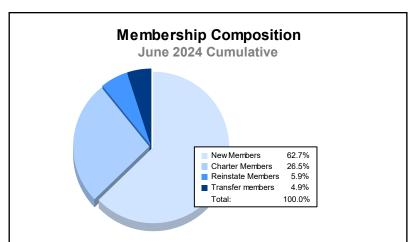
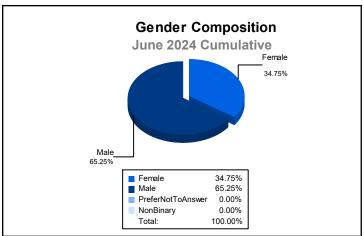
District U 1 As of June 2024 Cumulative

Year	New Clubs	Dropped Clubs	Gain/ Loss Clubs	New Members	Charter Members	Reinstate Members	Transfer Members	Total Member Added	Total Members Dropped	Gain/ Loss Members
2019-2020	0	2	-2	71	2	3	3	79	213	-134
2020-2021	3	1	2	69	76	3	1	149	110	39
2021-2022	0	3	-3	68	8	2	12	90	181	-91
2022-2023	3	6	-3	97	93	6	1	197	225	-28
2023-2024	2	2	0	128	54	12	10	204	173	31
Average	2	3	-1	87	47	5	5	144	180	-37









MBR0065 Page 2 of 2 8/14/2024 5:23:20PM